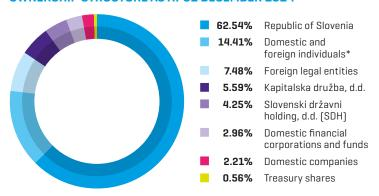
THE TELEKOM SLOVENIJE GROUP IN 2024



Telekom Slovenije is the leading Slovenian provider of the most advanced telecommunications as well as ICT services and solutions. The Company continuously ensures the development and introduction of new innovative technologies. It provides subscribers an excellent user experience and superior services that match their needs and expectations. The Group's services facilitate the digitalisation of society and the green transition, as well as the safe, smart and responsible use of technology.

The Telekom Slovenije Group has companies in seven countries in South-East Europe. The composition of the Telekom Slovenije Group and participating interests are presented in the picture on the right, and in more detail on the website https://www.telekom.si/en/about-us/telekom-slovenije-group/subsidiraries.

OWNERSHIP STRUCTURE AS AT 31 DECEMBER 2024



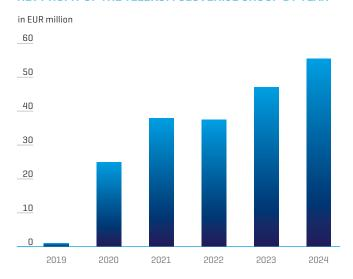
^{*} Individual shareholders include individuals who pursue gainful activities on the market.



SELECTED INDICATORS OF THE TELEKOM SLOVENIJE GROUP IN 2024

2024/ 31 Dec. 2024	2023 / 31 Dec. 2023	Index 24/23
712,442	694,913	103
240,316	228,569	105
72,843	64,138	114
55,188	47,065	117
8.3%	7.4%	112
372,912	355,737	105
218,992	188,037	116
1,991,337	1,908,571	104
316,176	304,056	104
	31 Dec. 2024 712,442 240,316 72,843 55,188 8.3% 372,912 218,992 1,991,337	31 Dec. 2024 31 Dec. 2023 712,442 694,913 240,316 228,569 72,843 64,138 55,188 47,065 8.3% 7.4% 372,912 355,737 218,992 188,037 1,991,337 1,908,571

NET PROFIT OF THE TELEKOM SLOVENIJE GROUP BY YEAR



MOVEMENT IN THE TLSG SHARE PRICE COMPARED TO THE SBITOP



GENERAL INFORMATION REGARDING TELEKOM SLOVENIJE SHARES AS AT 31 DECEMBER 2024

General information regarding shares	
Ticker symbol	TLSG
ISIN	SI0031104290
Listing	Ljubljana Stock Exchange, prime market
Share capital (EUR)	272,720,664.33
Number of ordinary registered no-par value shares	6,535,478
Number of shares held in treasury	36,836
Number of shareholders	8,071

MANAGEMENT BOARD OF TELEKOM SLOVENIJE



Boštjan Košak

President of the Management Board

Boštjan Škufca Zaveršek, MSc

Vice-President of the Management Board

Irma Gubanec, MSc

Member of the Management Board

Vesna Prodnik, MSc

Member of the Management Board

Špela Fortin

Member of Management Board - Workers' Director

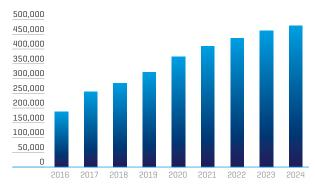
STRATEGIC DIRECTIONS AND OBJECTIVES OF THE **TELEKOM SLOVENIJE GROUP 2024-2028**

COMMITMENTS What do we promise? -THE BEST MORE FOR MORE THE BEST SECURITY THE BEST USER EXPERIENCE

STRATEGIC A R S **EFFECTIVE** CONNECTED DIGITAL What is our focus? DEVELOPING NEW BUSINESS MODELS RAISING THE ENTREPRENEURIAL MINDSET Simplifying and improving > ICT and IoT services Ontimisation of costs and > Digitalising the user experience Energy efficiency > Strengthening corporate -OUNDATIONS governance Mergers and acquisitions Managing portfolio invest **EMPLOYEES** TECHNOLOGY SUSTAINABILITY AND RESPONSIBILITY

	Objectives of the TSG for 2025	Strategic objectives of the TSG for the period 2024 to 2028	
EBITDA	EUR 248,9 million	EUR 280 million in 2028	
Net profit	EUR 53,6 million	EUR 83 million in 2028	
Value of investments	EUR 218,4 million	EUR 951 million in the period 2024 to 2028	
Sustainability		Carbon-neutrality under Scope 1 and 2 in 2028	
Dividend Policy	The payment of dividends in the amount of 30% to 50% of the Telekom Slovenije Group's net profit, taking into account the Group's current financial position and investment needs.		

NO. OF HOUSEHOLDS WITH THE POSSIBILITY OF **CONNECTION TO THE FIBRE OPTIC NETWORK IN SLOVENIA**



MARKET SHARES OF TELEKOM SLOVENIJE IN KEY SEGMENTS **AS AT 31 DECEMBER 2024**







28.1%

Fixed broadband access

43.4%

IP TV

35.8% Mobile telephony

991 307 connections

213 582 connections Annual change in the

181 925 connections Annual change in the number of connections: 6.1% \(\bigcap \) number of connections: 7.4% \(\bigcap \)

Annual change in the number of users: 4.0%

SELECTED INDICATORS OF THE SUSTAINABLE OPERATIONS OF THE TELEKOM SLOVENIJE GROUP **AS AT 31 DECEMBER 2024**

Environmental indicators

GHG Emissions in t CO₂eq

(Scope 1 and 2) 2023: 49.269

Index 2024/23: 67

Social indicators of employees

2023: 3,253

Index 2024/23: 98

Coverage of the Slovenian population with 5G technology

2023: 60.7%

Index 2024/23: 132

Governance indicators

Value added per employee

(in EUR)

2023: 108,886 Index 2024/23: 105



Proportion of the under-represented gender

2023: 33.0% Index 2024/23: 102



▲ Coverage of the Slovenian population with 4G technology

2023: 97.5% Index 2024/23: 102





















